my PATHWAY planner

For Grade 10 Students

Course Pathways

Grade 9 and 10

Academic (D) ENG2D1 — University (U) ENG3U1

Applied (P) ENG2P1 — College (C) ENG2C1

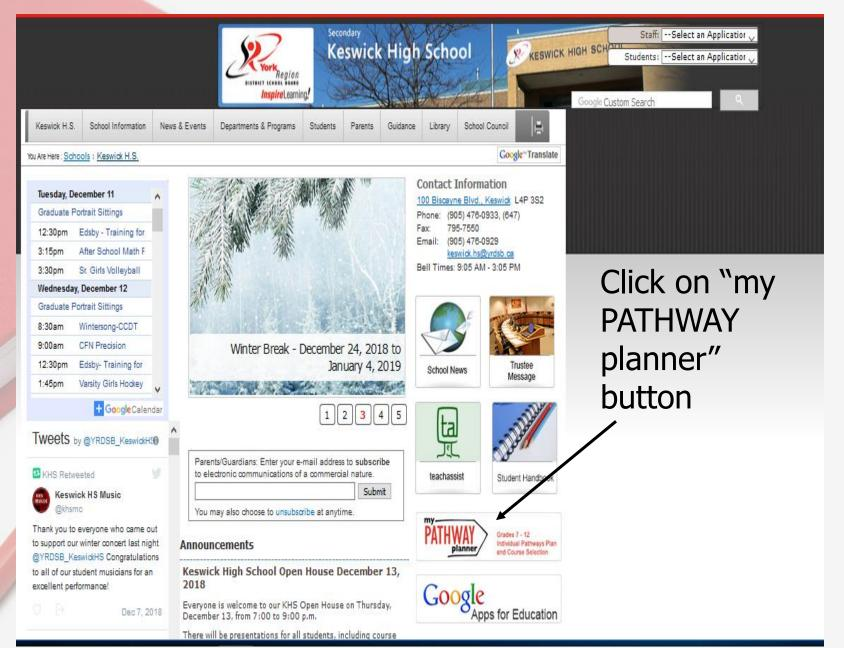
Locally Developed (L) ENG2L1 — Workplace (E) ENG3E1

Open (O) Open (O)

Mixed (M)

Some Pathways are interchangeable, look on My Pathways Planner (myBlueprint) for course prerequisites or speak with your Guidance Counsellor.

Start with the KHS Website

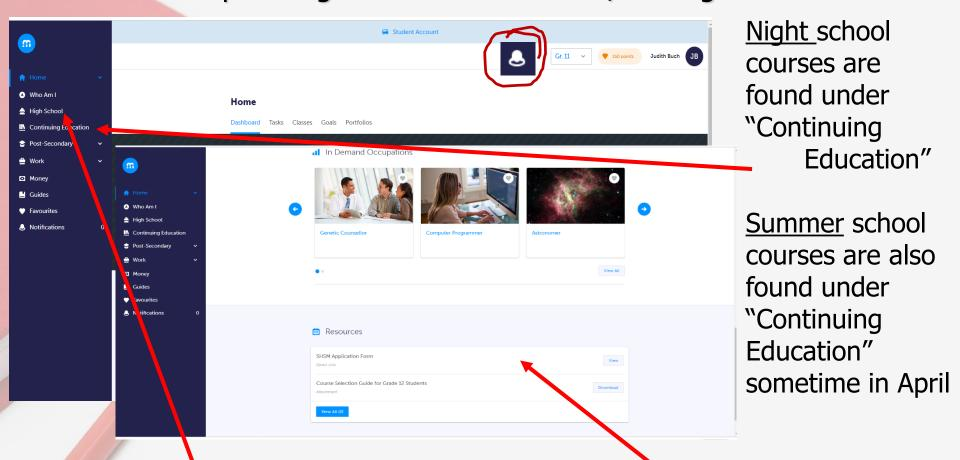


<u>Each</u> York Region student has been assigned their **own portfolio account** through myBlueprint for Pathway planning.
You should have already activated this account.

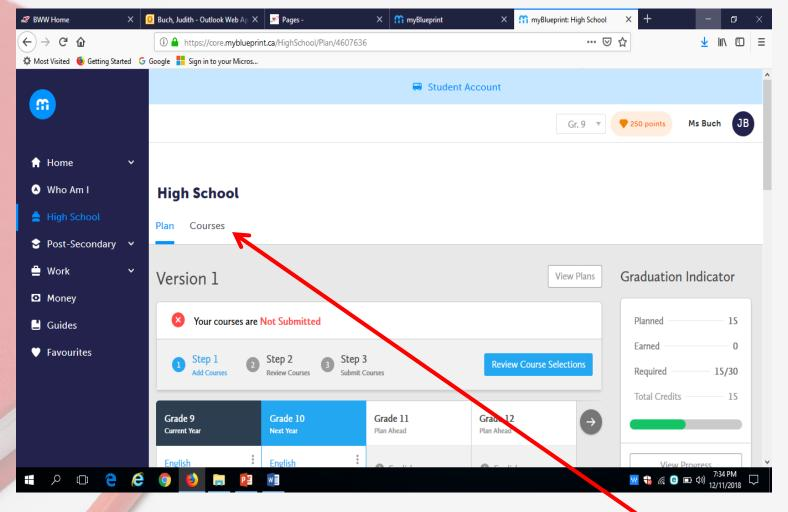
Students must enter the same Username and Password that they would use to log into the school computers



 This is your "Dashboard" where there are excellent tools for career research and planning well as "Notifications/Messages".

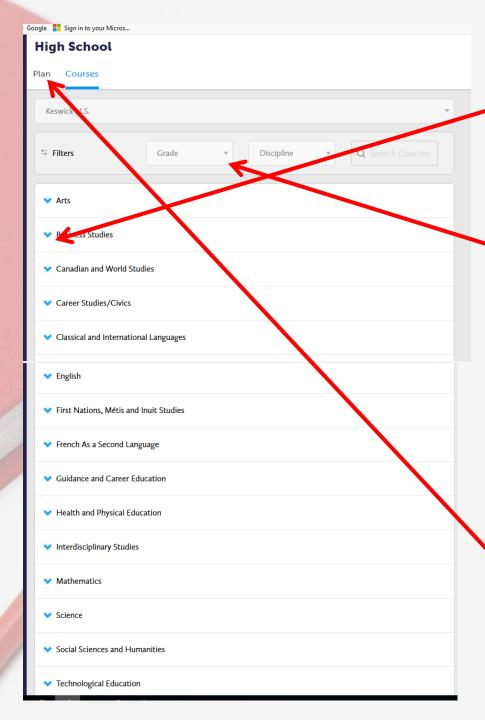


- Scroll down to see school specific resources such as the SHSM application form
- ► To choose courses click on "High School"



Browse through the course offerings in the various disciplines so that you are familiar with what is offered and where to find them.

REMEMBER: Choose once, choose wisely!



- See ALL the courses offered in any discipline by clicking on the arrow
- OR choose a grade filter so that you will see only the courses offered for a particular grade in each discipline – recommended for grades 8 and 9 students
- Go back to "Plan" to add courses.

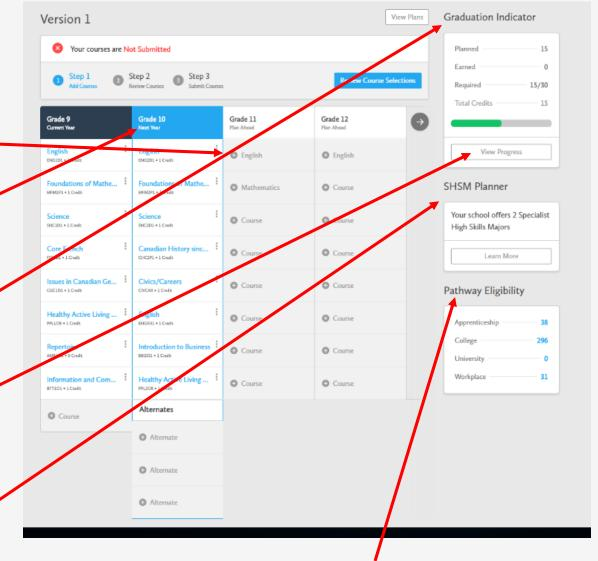
Features

Find and add courses easily by clicking on the "+" buttons

The **blue header** indicates the grade which courses will be submitted, when the button is active

Track **credit totals** as courses are added to the plan

Click on the "View Progress" button for a report of your graduation progress

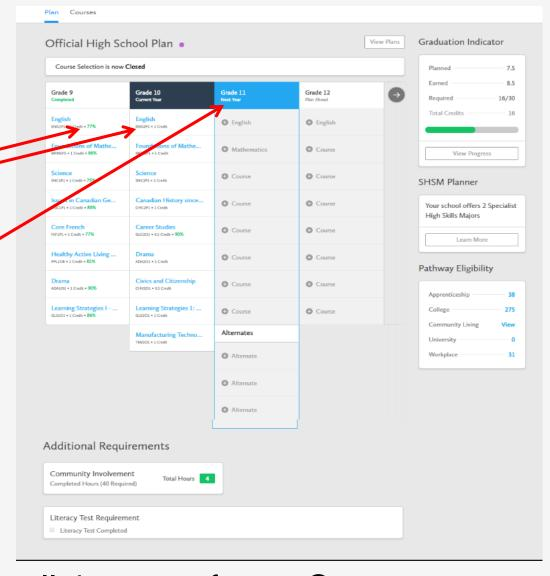


As courses are added, the planner indicates the **post-secondary programs**, across Canada that **you are eligible for**

SHSM program information to help plan an enriched grade 11 and 12 program, should you choose this option

Typical grade 10 student

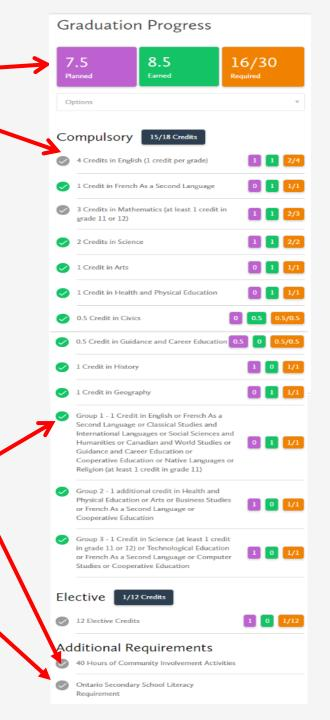
- You can see marks and courses
- The "Year 11" column is highlighted in blue



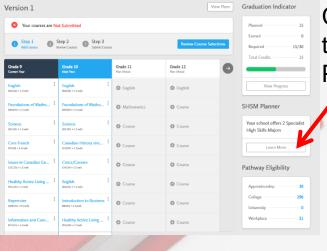
 Feel free to complete all 4 years of your Course Planner, but only the courses in the blue column can be submitted

Graduation Progress

- Credits: Planned, Earned and Required in each discipline.
- A grade 10 student at this point should have 12 Earned and show at least 4 Planned.
- Community Involvement Hours are updated monthly
- Indicator for Literacy requirement
- A green checkmark means that the requirement has been completed
- Check this chart again after completing your selections and see how it will have changed.



Choosing SHSM



Click on the "Learn More" tab. Then "Browse SHSM Programs".

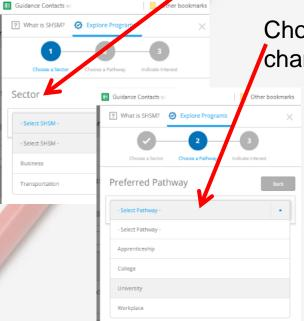
© Uniter bookmarks

② What is SHSM? ② Explore Programs

SHSM Programs

Secretified High Stills Majors combine on the job and instance of the programs of the program of the p

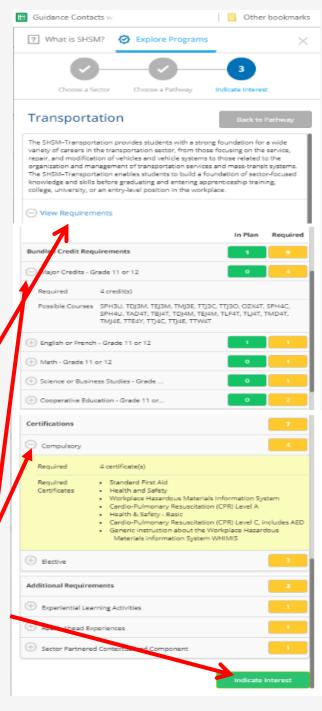
Choose the sector of interest.



Choose a pathway. This can be changed at any time.

Click on "View Requirements' to see the list. Open any one for more detailed information.

Click on this box to let us know you have an interest. This does not commit you to anything.



This student is choosing grade 11 courses

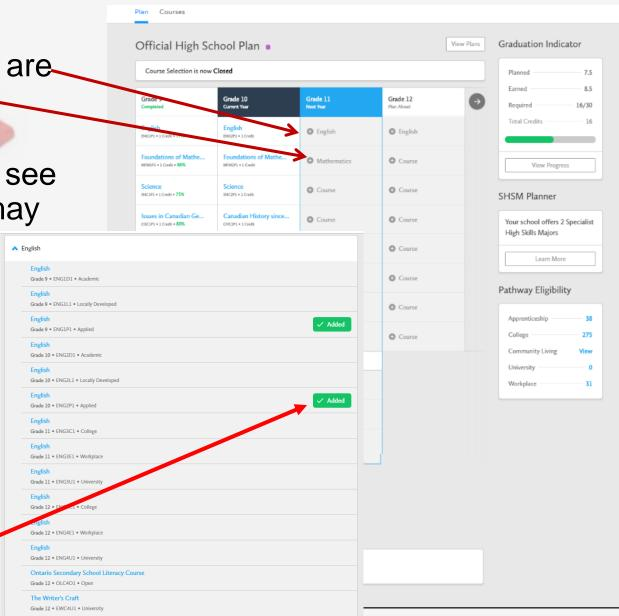
Let's Add Courses!

 The compulsories are English and Math

 Click on the "+" to see the courses you may choose

 Note that ALL courses in that discipline show up. Choose carefully.

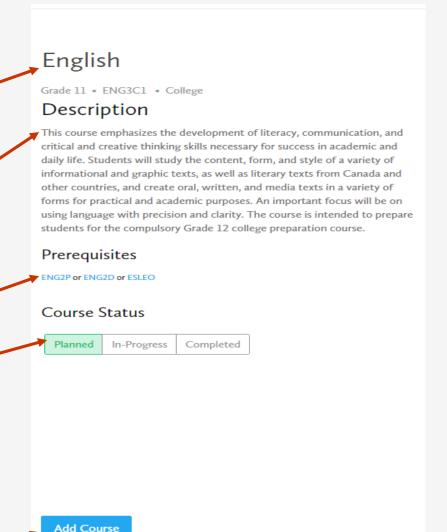
 Courses already taken are identified



 The <u>only</u> courses that will satisfy the <u>compulsory</u> English credit for grade 11 are:

ENG3U1, ENG3C1, ENG3E1

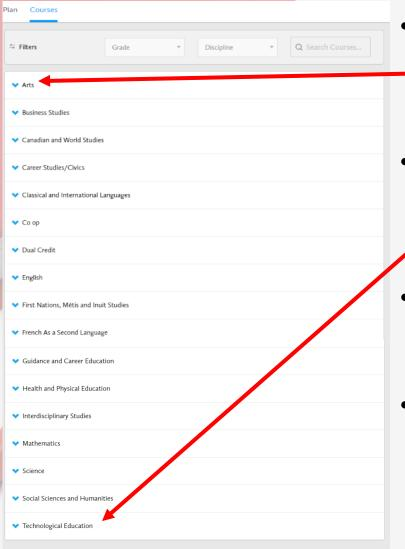
- Choose one and see a course description
- See the prerequisites listed
- Your choice should show "planned" in green.
 Choosing a course you have already completed or are currently taken will be indicated here



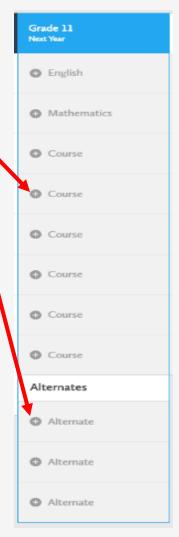
Choose "Add Course" to add this course to your Plan and you will automatically be returned to your planner

Choosing an Elective or Alternate

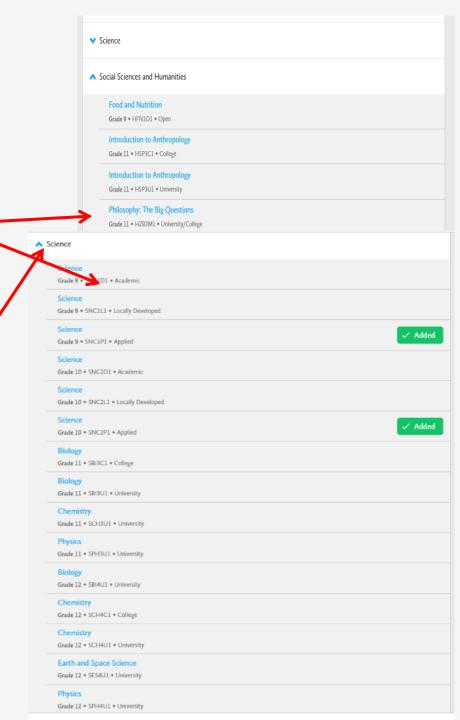
 When choosing an "Elective" or an "Alternate", you will see a the entire list of Disciplines



- Select a "Discipline" to get a list of all of the courses offered in that subject area.
- Some Disciplines will show sub-headings such as Technological
 Education or Art
- Others will give you a list of courses right away.
- As suggested earlier it is a good idea to have already researched what is under each tab



- Here is an example of a course list. This is "Social Sciences and Humanities".
- Notice there are courses here from both the History and Family Studies Dept.
 This is not the only place to find History Dept. courses.
- By clicking on the <u>Course</u>
 <u>Code</u> you can see a
 description and prerequisites
 will be listed
 - For a Discipline such as Science you may have to scroll down to see all courses



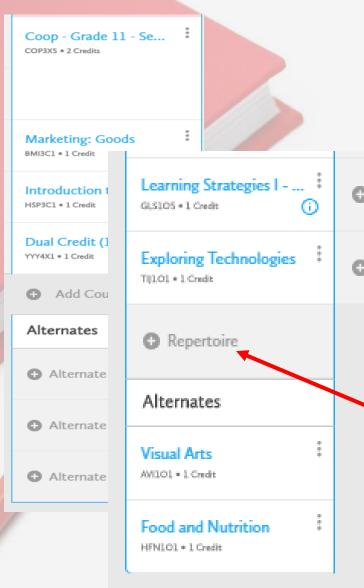
IMPORTANT!!!

- As a Grade 10 student, you are making very important course selection decisions.
- You need to plan with extra care:
 - complete diploma requirements
 - get prerequisites for the grade 12 courses you may need for Post-secondary, AND . . .
- You also need to be aware of some grade 11 and 12 courses running in <u>alternating</u> years

2020/21 and 2022/23: CLU3M1, HPC3O1, HZT4U1

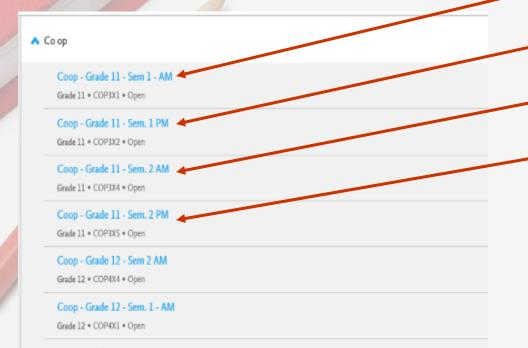
2021/22 and 2023/24: CLN4U, HZB3M, EWC4U, PSK4U, SPH4C, SES4U

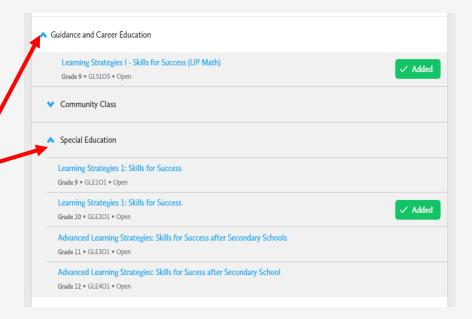
... more important info.



- When a student has added the 8 courses required for grade 11, another box appears
- <u>DO NOT</u> "Add Course" here unless you are planning a <u>9th</u> credit "Repertoire"
- Click on this box and see
 "Repertoire" appears
- Students can choose a
 Repertoire course or select a
 different discipline as needed

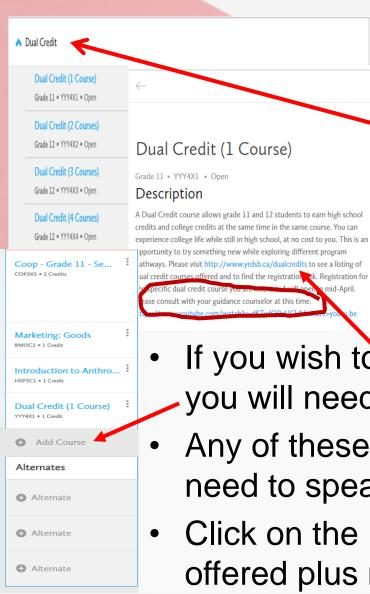
- Reminder: If you have been IPRC'd for Learning Strategies, choose it as an "Elective"
- GLE is under "Guidance" and sub-heading "Special Education"
- COOP needs to be chosen as an Elective NOT an Alternate





- Grade 11 Sem.1 Morning
- Grade 11 Sem. 1 Afternoon
- Grade 11 Sem. 2 Morning
- Grade 11 Sem. 2 Afternoon
 Know what type of placement you want before choosing Co-op

and . . . what about Dual Credits?



- A possibility a student with a "flexible" timetable
 - Co op or GLE on timetable
 - for gr. 11's Sem. 2
- Selecting this option gives you a choice of how many dual credits you wish to take
- Click on any of these to get a
- If you wish to select 8 courses **and** Dual Credit you will need to use the "Add Course" box
- Any of these choices will indicate that you also need to speak with your Guidance Counsellor
- Click on the link to YRDSB info to see the credits offered plus more

To see the Dual Credit courses – click on the .pdf

College - Delivered Dual Credit Courses

- Experience college while still in high school at no cost to
- Earn high school credits AND college credits at the same
- Learn in college state-of-the-art facilities
- Explore different pathway options
- Try something new

The York Region District School Board, in partnership with local

Dual Credit courses are for Grade 11 & 12 students. As ministry to take college or apprenticeship courses that count towards be diploma, or degree, or an apprenticeship certification.

Students may earn credits towards the OSSD through courses (approved dual credit program. Students may earn up to our or

- Dual Credit Course Descriptions by Canege □
- Dual Credit Brochure (PDF)

How To Apply

- 1. Please complete the following Online application after
- 2. Complete the College appropriate application form (if
 - \$\frac{1}{2019-20}\$ Seneca Registration and Consent For
 - \$\overline{\pi}\$ 2019-20 Humber Registration and Consent Fo
 - · Centennial College no longer requires a registratio

Please ensure that you you check your gapps email according information on the Orientation dates and times are usual shared by the colleges, it will be passed on to the Dual C



COLLEGE DELIVERED DUAL CREDIT COURSES

SEMESTER 1 2018 – 2019

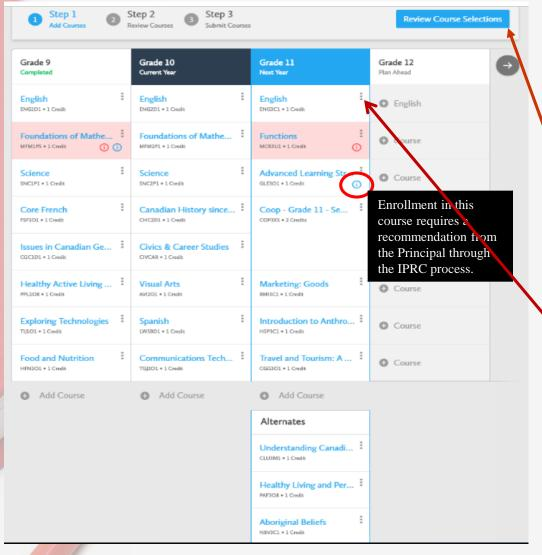


CENTENNIAL COLLEGE

CAMPUS	COURSE	DATE/TIME	MINISTRY CODE	COLLEGE CODE		
Progress	Baking and Pastry Arts Skills 1	Tuesday 1:30 - 4:30	TUE4T	CMBK102		
Progress	Criminal Justice and Society	Wednesday 1:30 - 4:30	HCF4T	GNED304		
Progress	Customer Service	Wednesday, 1:30 - 4:30	BCF4T	GNED160		
Progress	Make-up Applications	Wednesday, 1:30 - 4:30	TXI4T	MAKE002		
Progress	Principles of Psychology	Tuesday 1:30 - 4:20	HBF4T1	GNED129		
Progress	Professional Police Standards	Thursday 1:30 - 4:30	GCB4T	PFPR106		
Story Arts Centre	Art and Design - Portfolio Development	Thursday 1:30 - 4:30	AED4T	GNED200		

GEORGIAN COLLEGE

CAMPUS	COURSE	DATE/TIME	MINISTRY CODE	COLLEGE
Georgian (Barrie Campus)	Essential Body	Wednesday 1:00 - 4:00	SBH4T	BIOL1014

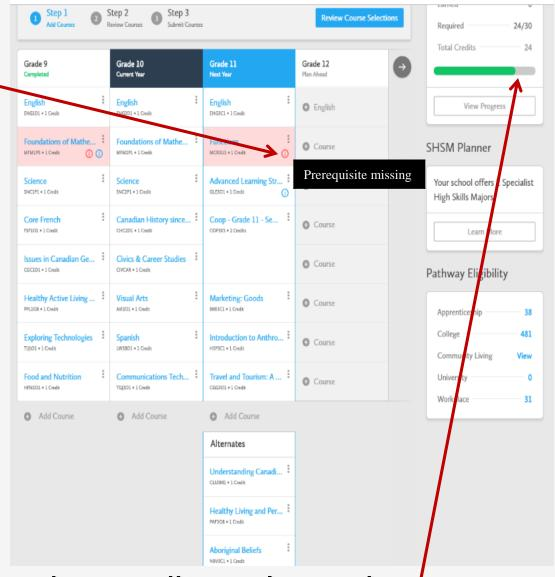


- This student has completed their course selections and is ready to "Review Course Selections".
 - A course can be deleted by clicking on the 3 little dots and choosing "Delete".

A blue info. icon

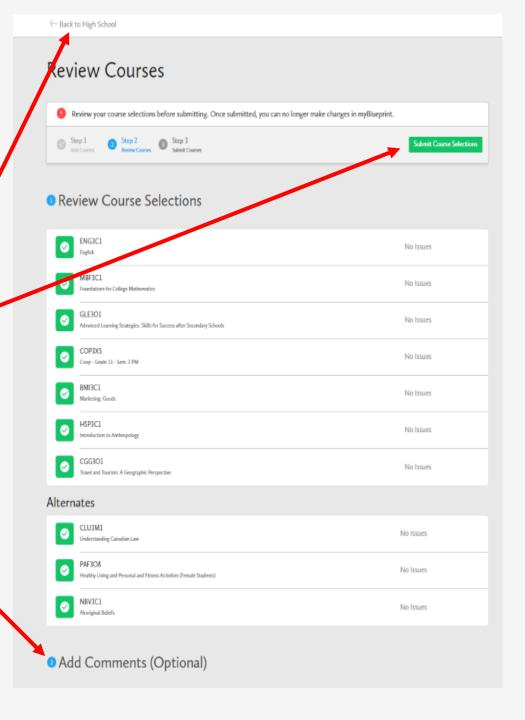
- Information you should know about when choosing this course
- Hover the cursor over the icon for important information

- The student also has a pink box and a red info. icon
- Do not go to "Review Course Selections" until corrected
- Hovering the cursor over the icon gives you a text box that explains the issue

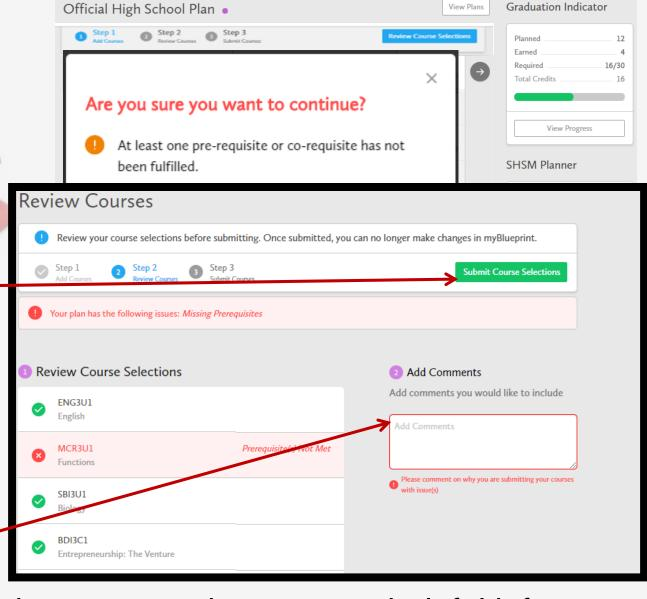


 Notice the changes to the credit totals on the Graduation Tracking Table after choosing courses

- ► The "Review Course Selections" button will be active from Feb 12 – 20.
- When you have carefully reviewed your selections and are <u>sure</u> that you have chosen correctly click on the "Submit Course Selections" button.
- ➤ You can go "Back to High School" at this time to make changes.
- You are invited to make comments that <u>may</u> assist Guidance in scheduling your courses

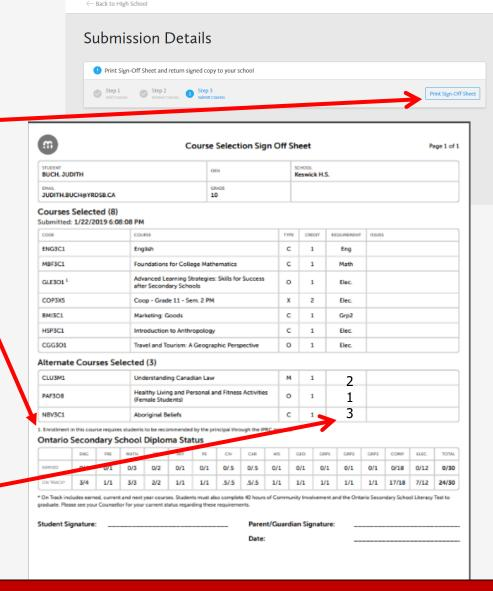


- If you do proceed with issues, you will get a warning
- Cancel and fix the issue, or you may choose to continue
- If there was an issue you could not correct, you MUST explain the issue in the box provided

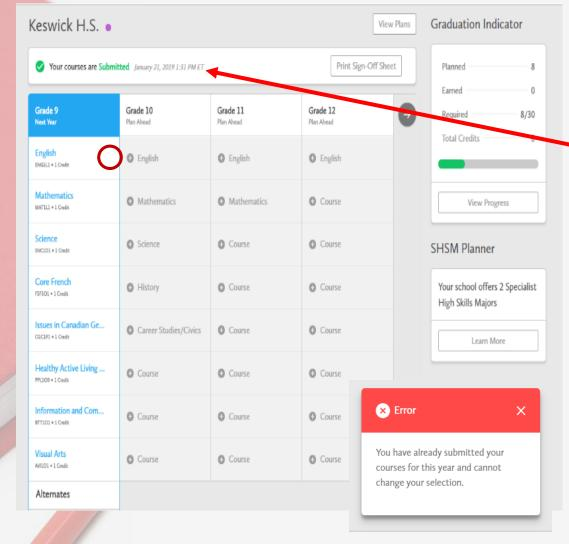


 Anyone may use the comment box to pass helpful info to a counsellor, ex. Will take English in summer school

- When you choose to submit, an instruction box appears with the option to "Print Sign off Sheet"
- Ensure that you read the information items
- One copy must be printed, signed and handed in to your Period 1 teacher by
 February 20, 2020
- Please indicate your 1st 2nd and 3rd Alternate by preference



Every Course Selection is approved by a Guidance Counsellor. You need to check the "Dashboard" on your Pathway Planner regularly for "notifications/messages" from Guidance



Only courses for the year highlighted in blue are eligible for submission

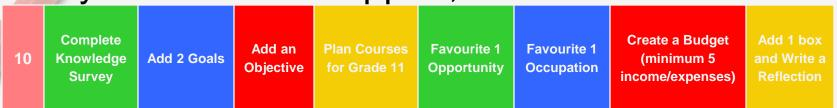
- ► You will have the option of returning to the "Plan".
- The bar across the top indicates the date of submission
- Note that the little dots in all course boxes are now gone
- ► Any attempt to make changes will result in this warning
- Feel free to plan courses through to grade 12

Timelines

- NOW
 - 1) Explore courses
 - 2) Discuss options with parents/guardians, teachers and your Guidance counsellor
- Feb. 13 or 14th in period 1, your grade 10 class will have 30 minutes, in a computer lab, with Guidance Counsellor support, to make your course selections in your Pathway Planner
- Feb. 12th 20th "Submit" button active
- Choose once, choose wisely!

Handouts/Resources

- This PowerPoint
- Quick Tip Sheet: with course selection steps
- 2020-2021 Course Selection Offerings Handout
- KHS Course Selection Handout
- All above items will be posted on the School website (under the "Guidance" tab) and in your My Pathway Planner (myBlueprint)
- If you would like support, come to Guidance



QUESTIONS?